





PTA President: Robyn Cohen

WE ARE VERY PROUD OF PARENT INVOLVEMENT AND VALUE COLLABORATION!!

8 Important Dates 8

September 2	Sneak A Peek	2:00
September 8	First Day of School (1-5)	8:50
September 8 & 9	Kindergarten Conferences	
September 10,13,14	Staggered Kindergarten Er	itrance
September 10,13,14 September 21	Staggered Kindergarten Er Back to School Night	trance 6:30



First Day What to Expect...



Items to bring

- **★** Mask
- **★** Water Bottle
- ★ Backpack
- **★** Earphones

Arrival

- Grades 1 & 2 (FRONT DOOR)
- Grades 3 -5 (BACK PLAYGROUND)













8:50 Students Enter Building

9:05 Instruction Begins

3:30 Student Dismissal

* There will be no adult supervision before 8:50*

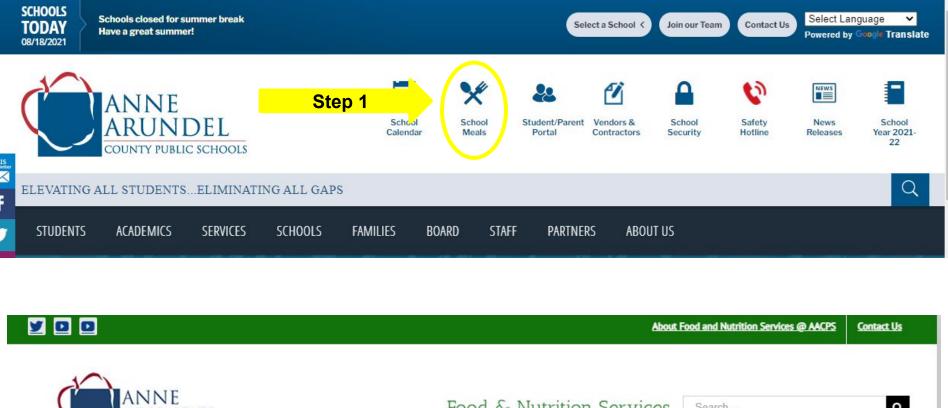






Lunch will be provided FREE, for ALL students

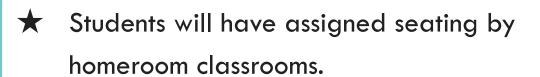
Families that could possibly qualify for meal benefits, still need to <u>complete the Free</u> and Reduced Meal application form.











- * Masks may be removed while students are actively eating from their seat.
- ★ Masks must be worn anytime a student moves from their seat or finishes their meal
- ★ We will space out students to the best of our ability in order to maximize distancing.











★ Students may remove masks during recess while maintaining a safe distance from others

★ Each classroom will have a designated recess location and rotate throughout the week.

ARRIVALS 🖶

- ★ Dress for the weather
- ★ Parents/guests may not enter during arrival
- ★ We encourage social distancing while waiting for doors to open at 8:50 AM.
- ★ Car lane in the front of the building
- ★ Bus lane in front of the building
- ★ Walkers and Drivers should follow directions of the cross guard and staff members

Arriva











Dismissa



Order Dismissed

Buses & Licensed

Childcare Vans Riders

Car Riders

Walkers

SACC

We ask that any **changes to your child's standard dismissal plan** be communicated to the School Office or Student's Teacher **prior to 3:20 p.m.**

Parents and Guest are not permitted beyond the office. We ask that parents remain back from the building to provide students with safe access and clear lines of vision upon exiting the building.



Car Riders

- ★ Display Car Rider tag on visor, dashboard, or hanging from your rearview mirror
- ★ Follow the direction of crossing guard and school staff
- ★ Pull into Car Rider lane and <u>remain in your car</u> with your car running
- ★ Please <u>DO NOT</u> pass cars in the Car Rider lane unless directed by staff member
- As the staff member sees your tag, they will radio another staff member to send your student to your car.
- * Students will independently walk to vehicle and independently enter vehicle.
- Follow the direction of the staff member on duty to exit.









3 Front/Back Door Walkers

- ★ Students may walk, ride a bike, or meet a parent to get into a parked car.
- ★ It is best, if you are meeting a student, to plan a location prior to the start of school where you will meet your child.
- Students meeting adults who have parked a car in the parking lot must be accompanied by an adult to cross crosswalks and through the parking lot for the safety of the child.
- \bigstar Follow the direction of staff and crossing guards.



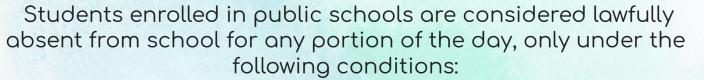
Attendance

To report an absence directly to the school, please <u>fill out an</u>

<u>Attendance Note</u> form located on our school website

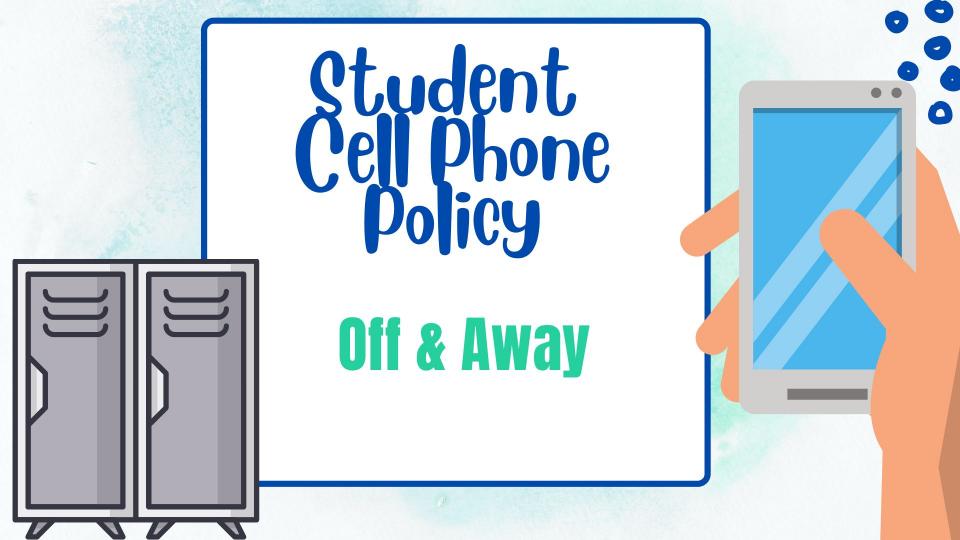
We monitor attendance and tardiness regularly and strive to maintain ongoing communication with parents.

Lawful Absence





- → Death of a Family Member
- → Illness of the Student
- → Court appearance
- → Hazardous Weather Conditions
- → Work Approved or School Sponsored Activities
- → Observance of a Religious Holiday
- → State of Emergency
- → Suspension from School
- → Other Emergencies
- → Deployment Related Absences





Lauren Soper, R.N.

To discuss specific concerns, please call (410)451-6135 .

School Counselors

Amanda Newswanger anewswanger@aacps.org Grades K -2 Gabrielle Conley gsconley@aacps.org Grades 3 -5

